
Canvas Outcomes for Assessment Data Collection

Building Structure within Subjectivism in Music Performance

Balancing Structure with Subjectivism in the Performing Arts

For example...





Physical maturity

- Physical maturity
- Physiology

- Physical maturity
- Physiology
- Environmental Factors

- Physical maturity
- Physiology
- Environmental Factors
- Emotional State

- Physical maturity
- Physiology
- Environmental Factors
- Emotional State
- Voice Type/Instrument

- Physical maturity
- Physiology
- Environmental Factors
- Emotional State
- Voice Type/Instrument
- Internal instrument; very little ability to externally manipulate

The Good News

Assessment is inherent in applied musical instruction!

Real-time assessments allows for fully individualized approach to each student.

Progress is non-linear: codifying learning outcomes allows for long-term evaluation of progress without the need for standardization.

See real time assessment in action!



- Jaw too tight
- Cue him to release and elongate
- Cue not working- the elongation cue is causing him to hold more in his jaw
- I change my approach and develop new, improved cues in the moment to get the desired results
- I have gone on to use this cue with other students with great success.

Outcomes for Voice Assessment

- Vocal Quality
- Diction
- Dramatic Presentation
- General Musicianship
- Synthesis

Outcomes for Brass/Percussion Assessment

- General Musicianship
- Technique
- Articulation
- Tone and Intonation
- Overall Performance

Successful Outcomes

Voice Area

- Deficiency in **Diction and Dramatic Presentation** outcomes in previous assessments
- Used Early Grades as opportunity to bolster these outcomes by developing a week 5 Text & Translation Exam

Brass/Percussion Area

- Deficiency overall technique in previous assessments
- Used Early Grades to bolster these outcomes by developing a week 5 Scales and Articulation Exam

Successful Outcomes

Voice Area

- Deficiency in **Dict Dramatic Presen** in previous assess
- Used Early Grades a to bolster these out developing a week 5
 Translation Exam

Both areas saw significant improvement in these outcomes the following semester.

ussion Area

cy **overall technique** in assessments

y Grades to bolster comes by developing scales and

Articulation Exam

Successful Outcomes

ussion Area Voice Area cy **overall technique** in Deficiency in **Dict** assessments **Dramatic Present** Both **CLOSE THE LOOP** in previous assess improve y Grades to bolster the omes by developing Used Early Grades **Scales** and to bolster these out **Articulation Exam** developing a week 5 **Translation Exam**

Using Canvas to Streamline the Assessment Process

• The Canvas Outcomes tool provides a platform for fully customizable collections of data points for measuring learning outcomes.

- The Canvas Outcomes tool provides a platform for fully customizable collections of data points for measuring learning outcomes.
- Eliminates the need for paper shuffling and antiquated filing systems

- The Canvas Outcomes tool provides a platform for fully customizable collections of data points for measuring learning outcomes.
- Eliminates the need for paper shuffling and antiquated filing systems
- Easy to follow formula for building learning outcome scoring systems

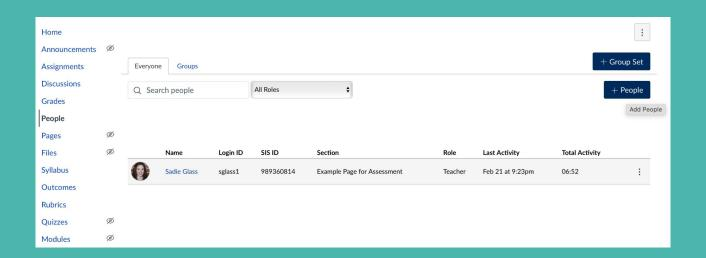
- The Canvas Outcomes tool provides a platform for fully customizable collections of data points for measuring learning outcomes.
- Eliminates the need for paper shuffling and antiquated filing systems
- Easy to follow formula for building learning outcome scoring systems
- Remarkably user-friendly; input assessment data in seconds

- The Canvas Outcomes tool provides a platform for fully customizable collections of data points for measuring learning outcomes.
- Eliminates the need for paper shuffling and antiquated filing systems
- Easy to follow formula for building learning outcome scoring systems
- Remarkably user-friendly; input assessment data in seconds
- The system calculates assessment scores and automatically creates an easily-exported spreadsheet.

- We already use it! Integrating assessment data collection into our university-wide learning management system eliminates the need for expensive third-party assessment software.
- Even the most novice of Canvas users were successful in implementing!
- All data lives in perpetuity in one online source, and is easily accessible by other areas from within the university.

Let's make a Canvas Page

- Create new page just for assessment in your area
- Especially helpful if you have numerous teachers assessing the same final
- First, add all professors and students to your page



Create Outcomes

- Create outside of Canvas to begin
- These are cumbersome to change, so make sure you have everything organized before starting this process
- Yes, these are different than Canvas rubrics

Category

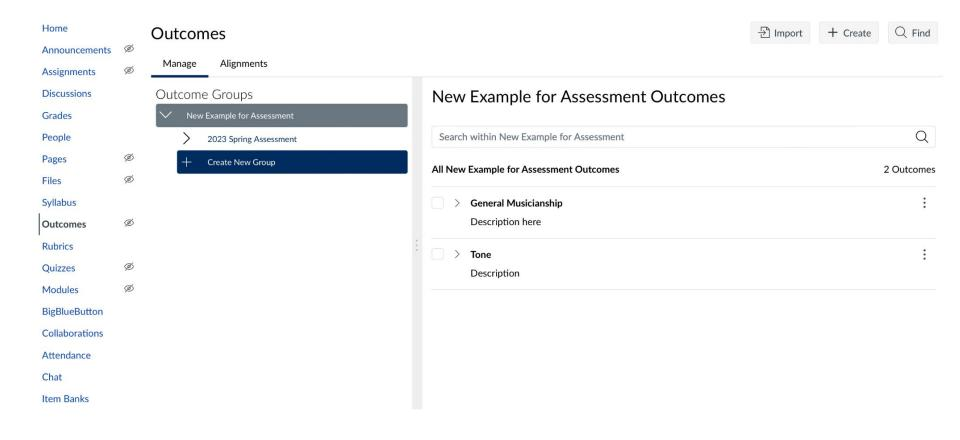
Tone and Intonation - Beautiful sound throughout range of instrument and all dynamics. Pitch (when appropriate for percussion) is consistently well centered.

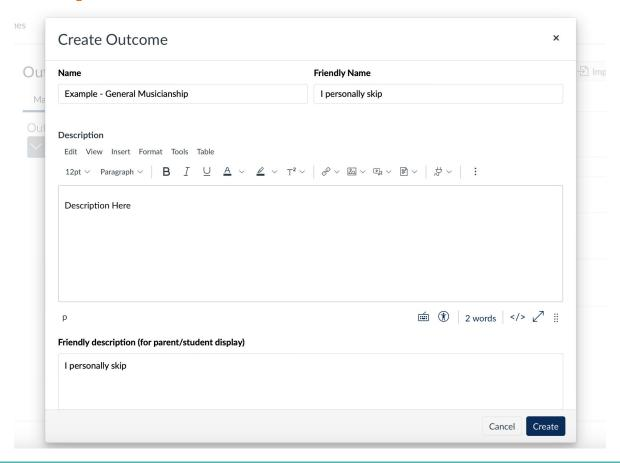
Technique - Fingerings, embouchure, breath intake/support (for wind instruments), and mallet grip (for percussion) all in the most efficient use.

Articulation - Clear and appropriate to the style of the piece. For percussion, mallet/stick choices are appropriate, and strokes are clear.

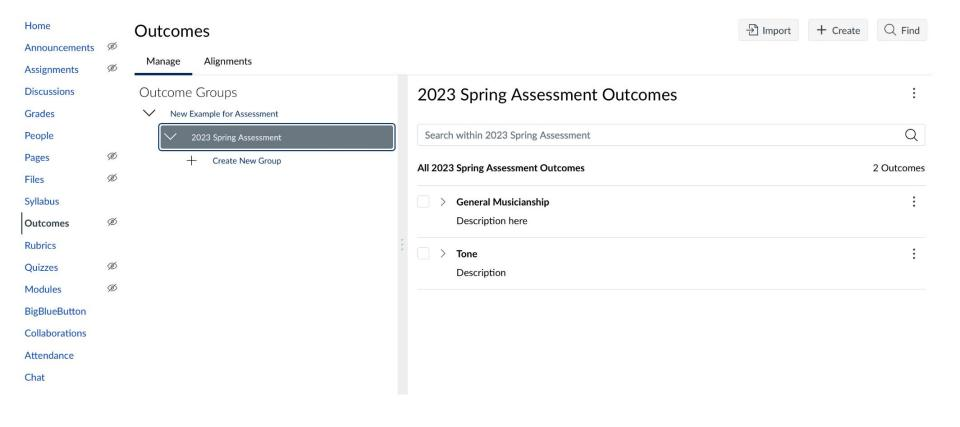
Overall Performance - Professionalism, body language, and delivery of the piece.

General Musicianship - Accuracy of notes, historical informed performance, dynamics, and scales.





Create Outcome × **Proficiency Rating Points** 面 **Exceeds Mastery** 4 ⑪ Mastery 3 面 Near Mastery 2 **Below Mastery** 1 No Evidence 0 Mastery at 3 points Calculation Method Example Central value in a set of results. Calculated by dividing the sum of all item scores by the Average number of scores. Warning Average is not a good fit for most outcomes-based or mastery-based learning use cases because students may need time to reach mastery of an outcome and early poorer performance can bring down an average. Item Scores: 1, 4, 2, 3, 5, 3, 6





Syllabus

Quizzes

Settings

BigBlueButton

Ø Ø



Home
Announcements
Assignments
Discussions

Grades People

Pages

Files

Outcomes

Rubrics Modules

Collaborations

Syllabus Ø
Ouizzes Ø

BigBlueButton

Settings

Sadie Glass Jury Performance Major Assessment



This assessment is not seen by the students. It will be filled out in addition to the general jury rubric. This data will be collected, averaged, and set to the university assessment.

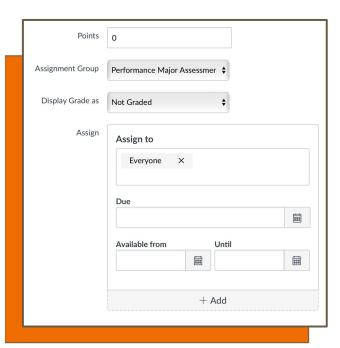
How to think about this grading:

- 1) No need for comments, they will not be read
- 2) A freshman performance major will most likely be performing at a 1 or 2, because they are young and still learning. Whereas we expect our seniors to be at the mastery or even exceeding mastery level.
- 3) This is not necessarily just a reflection of their performance on jury day, but their work throughout the semester.
- 4) Below is a longer description of all criteria. You can see this in speedgrader, but you will need to click to see the description. Here is the link to the google sheet as well where this was created:

 $\underline{\text{https://docs.google.com/spreadsheets/d/1zPRe6e94HePfvQhYC-DCZvVO48Zli-Vs6zjnB8px_hY/edit\#gid=0} \; \boxminus \\ \underline{\text{https://docs.google.com/spreadsheets/d/1zPRe6e94HePfvQhYC-DCZvVO48Zli-Vs6zjnB8px_hY/edit\#gid=0} \; \boxminus \\ \underline{\text{https://docs.google.com/spreadsheets/d/1zPRe6e94HePfvQhYC-DCZvVO48Zli-Vs6zjnB8px_hY/edit#gid=0} \; \boxminus \\ \underline{\text{https://docs.google.com/spreadsheets/d/1zPRe6e94HePfvQhYC-DCZvVO48Zli-Vs6zjnB8px_hY/edit#gid=0} \; \end{matrix}$

Category

Tone and Intonation - Beautiful sound throughout range of instrument and all dynamics. Pitch (when appropriate for percussion) is consistently well centered.



Sadie Glass Jury Performance Assessment



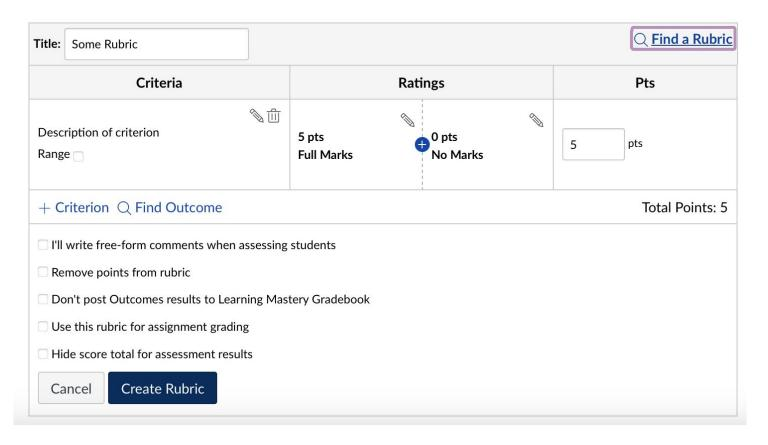
No additional details were added for this assignment.

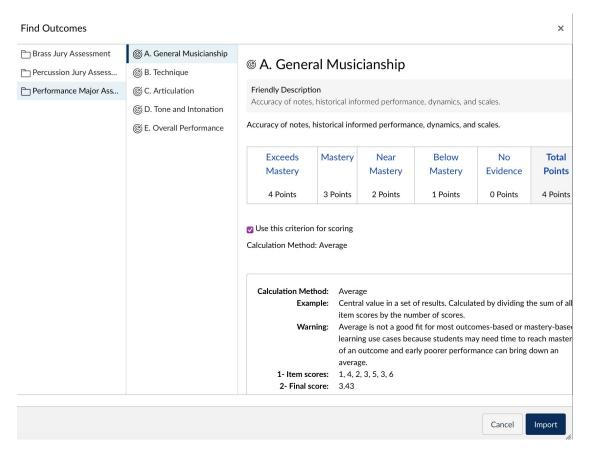
Points 0

Submitting Nothing

Due	For	Available from	Until
-	Everyone	-	-

+ Rubric





Criteria		Ratings				Pts
A. General Musicianship Accuracy of notes, historical informed performance, dynamics, and scales. threshold: 3.0 pts	4 pts Exceeds Mastery	3 pts Mastery	2 pts Near Mastery	1 pts Below Mastery	0 pts No Evidence	4 pts
B. Technique Fingerings, embouchure, breath intake/support (for wind instruments), and mallet grip (for percussion) all in the most efficient use. threshold: 3.0 pts	4 pts Exceeds Mastery	3 pts Mastery	2 pts Near Mastery	1 pts Below Mastery	0 pts No Evidence	4 pts
© C. Articulation Clear and appropriate to the style of the piece. For percussion, mallet/stick choices are appropriate, and strokes are clear. threshold: 3.0 pts	4 pts Exceeds Mastery	3 pts Mastery	2 pts Near Mastery	1 pts Below Mastery	0 pts No Evidence	4 pts
© D. Tone and Intonation Beautiful sound throughout range of instrument and all dynamics. Pitch (when appropriate for percussion) is consistently well centered. threshold: 3.0 pts	4 pts Exceeds Mastery	3 pts Mastery	2 pts Near Mastery	1 pts Below Mastery	0 pts No Evidence	4 pts
© E. Overall Performance Professionalism, body language, and delivery of the piece. threshold: 3.0 pts	4 pts Exceeds Mastery	3 pts Mastery	2 pts Near Mastery	1 pts Below Mastery	0 pts No Evidence	4 pts



Syllabus

Quizzes

Settings

BigBlueButton

Ø Ø



Using This System During the Exam/Jury

Home

Announcements

Assignments

Discussions

Grades

People

Pages

Files

Outcomes

Rubrics

Modules

Collaborations

Syllabus

Ø Quizzes

Ø

BigBlueButton

Settings

Sadie Glass Jury Performance Major Assessment



Related Items

⟨SpeedGrader™

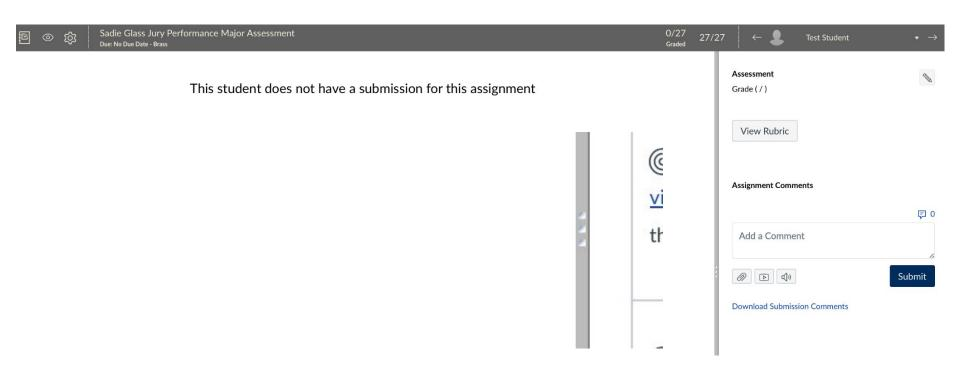
This assessment is not seen by the students. It will be filled out in addition to the general jury rubric. This data will be collected, averaged, and set to the university assesement.

How to think about this grading:

- 1) No need for comments, they will not be read
- 2) A freshman performance major will most likely be performing at a 1 or 2, because they are young and still learning. Whereas we expect our seniors to be at the mastery or even exceeding mastery level.
- 3) This is not necessarily just a reflection of their performance on jury day, but their work throughout the semester.
- 4) Below is a longer description of all criteria. You can see this in speedgrader, but you will need to click to see the description. Here is the link to the google sheet as well where this was created: https://docs.google.com/spreadsheets/d/1zPRe6e94HePfvQhYC-DCZvVO48Zli-Vs6zinB8px hY/edit#gid=0

Category

Using This System During the Exam/Jury



Using This System During the Exam/Jury

(D) (D)

Criteria	Ratings					Pts
A. General Musicianship view longer description threshold: 3	4 pts Exceeds Mastery	3 pts Mastery	2 pts Near Mastery	1 pts Below Mastery	0 pts No Evidence	/ 4 pts
B. Technique view longer description threshold: 3	4 pts Exceeds Mastery	3 pts Mastery	2 pts Near Mastery	1 pts Below Mastery	0 pts No Evidence	/ 4 pts
© C. Articulation view longer description threshold: 3	4 pts Exceeds Mastery	3 pts Mastery	2 pts Near Mastery	1 pts Below Mastery	0 pts No Evidence	/ 4 pts
© D. Tone and Intonation view longer description threshold: 3	4 pts Exceeds Mastery	3 pts Mastery	2 pts Near Mastery	1 pts Below Mastery	0 pts No Evidence	/ 4 pts
© E. Overall Performance view longer description threshold: 3	4 pts Exceeds Mastery	3 pts Mastery	2 pts Near Mastery	1 pts Below Mastery	0 pts No Evidence	/ 4 pts
Save Cancel						
Assignment Comments						₽
Add a Comment						~·

Learning Mastery Gradebook

Gradebook ▼ View ▼ Actions ▼

Student Names

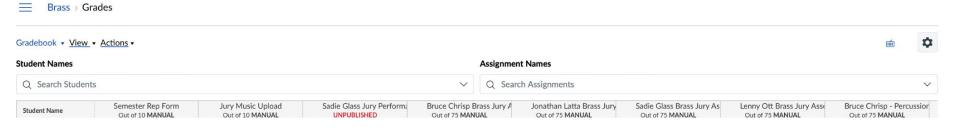
Q Search Students

Student Name	Semester Rep Form Out of 10 MANUAL	Jury Music Upload Out of 10 MANUAL

Learning Mastery Gradebook



Hidden Grades



Hidden Grades

Gradebook Settings

×

Late Policies

Grade Posting Policy

Advanced

Automatically Post Grades

Assignment grades will be visible to students as soon as they are entered. Grades that have already been hidden will remain hidden.

Manually Post Grades

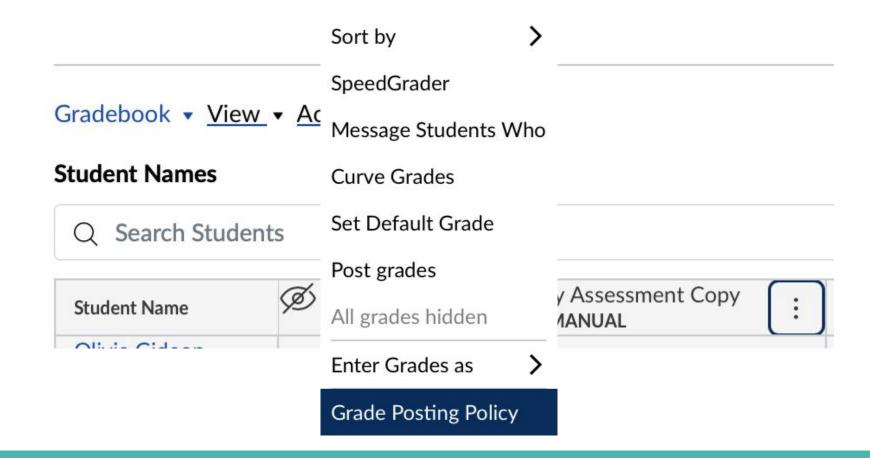
Grades will be hidden by default. Any grades that have already posted will remain visible. Choose when to post grades for each assignment on each column in the gradebook.

While the grades for an assignment are set to manual, students will not receive new notifications about or be able to see:

- Their grade for the assignment
- · Grade change notifications
- Submission comments
- Curving assignments
- · Score change notifications

Once a grade is posted manually, it will automatically send new notifications and be visible to students.

Hidden Grades



Why Hide Grades

- Performance Assessment is different than the Jury/Final exam grade
- These assessments are meant for faculty and university review
- It would be discouraging for first years to see their work assessed very low, they may not understand this is tracking their progress over a four year period
- They only see their grades for the jury/final exam, which is created under a different assignment group in canvas

Why Hide Grades

Home	
Announcements	5
Assignments	
Discussions	
Grades	
People	
Pages	
Files	
Outcomes	
Rubrics	
Modules	
Collaborations	
Syllabus	Ø
Quizzes	Ø
BigBlueButton	Ø
Settings	

ii .			+	÷
H	P	Bruce Chrisp Jury Performance Major Assessment Juries Fall 2022 Faculty Performance Major Assessment Forms Module	0	:
ii	P	Jonathan Latta Jury Performance Major Assessment Juries Fall 2022 Faculty Performance Major Assessment Forms Module	0	:
ii	B	Lenny Ott Jury Performance Major Assessment Juries Fall 2022 Faculty Performance Major Assessment Forms Module	0	:
H		Sadie Glass Jury Performance Major Assessment Juries Fall 2022 Faculty Performance Major Assessment Forms Module	0	:

H			+	÷
H		Bruce Chrisp Brass Jury Assessment 75 pts	0	:
#		Jonathan Latta Brass Jury Assessment 75 pts	0	:
#	P	Sadie Glass Brass Jury Assessment 75 pts	0	:
#		Lenny Ott Brass Jury Assessment 75 pts	•	:

Peer Reviews of the Canvas Assessment System:

- "Moving our assessment to Canvas made the whole system so much easier than our previous system of PDFs that then have to be filled out by multiple people and then scanned and shared. Eliminating those extra steps made the whole process so much more streamlined and enjoyable, and confined any work we had to do to the day of our juries without any extra work afterwards." - Dr. Eric Dudley, Assoc. Prof. of Voice
- "Over the years, the Conservatory, while rich in assessment opportunities, struggled to find a uniform, easy to use platform to coalesce all of the data that we collected from various instrumental and voice areas. We had gone through phases of using paper forms and then using PDFs that were then collected electronically. In both cases, it required extra steps to manually enter the data elsewhere for the purposes of programmatic assessment. Now with Canvas, the form's data feed directly to either a Canvas style gradebook, or in our case, we were able to convert that gradebook into an excel spreadsheet." Prof. Daniel Ebbers, Professor of Voice and Chair of Performance Studies

Peer Reviews of the Canvas Assessment System:

• "I found the work to create a Canvas-based grading experience for juries to be very beneficial. Two significant benefits were the ability to enter scoring and feedback directly into the assessment tool, and the streamlined nature in which the students could immediate view the feedback. I always advocate for less use of paper whenever possible, therefore this experience in doing paperless scoring, as well as the digital upload of the repertoire was significant in removing paper waste."- Prof. Jonathan Latta, Professor of Percussion and Program Director of Large Ensembles

In Summation

Using Canvas to structure assessments for the COM Performance Studies program has helped to create order out of chaos:

- Provides infrastructure for difficult-to-assess subjective learning outcomes
- Simplifies the entire process and preserves time and resources
- Has the potential to codify one university-wide assessment system, creating inter-departmental structural unity

Thank you!

Profs. Sadie Glass and Virginia Kelsey Conservatory of Music Performance Studies